

MASTER ESTHETICS







ORIENTATION

Beginning Your Journey; How You Will Achieve Your Goals



Beginning your journey; Evergreen is a home where you can make your own self-discoveries.

2



Building the Foundation... Where Hands-On Begins



R.E.P stands for **REFLECT**, **ENGAGE**, and **PERFORM**. This process means our educators will first reflect on what you as a student will be learning, create an activity to engage our students to dig deeper into the theory, then close with making sure that the students can perform what they just learned to ensure our student's understanding of the concept.

Students will learn to identify a client's skin in order to determine skin type and/or condition to best decide a treatment plan.







Performing a professional treatment that is customized to treat the client's skin type and/or skin condition. You will learn cleansing, exfoliating, moisturizing and massage technique that give a relaxing and youthful looking skin experience.




Learn how to perform a facial through demonstration first.

<image>

First starting with a mannequin learn to use soft wax and hard wax techniques to remove different types of hair on the body and face.

Λ

4



Learning various techniques using liquid, powders or creams to contour and highlight a client's best features while diminishing others, then adding a pop of color to the lips and/or eyes to achieve the client's eact desired look.



Learning to use soft wax and hard wax techniques to remove different types of hair on the body and face.



Microdermabrasion: A process in which you use a diamond tip wand and suction in order to remove 20-30% of the top layer of the epidermis skin to reveal brighter, more youthful looking skin.





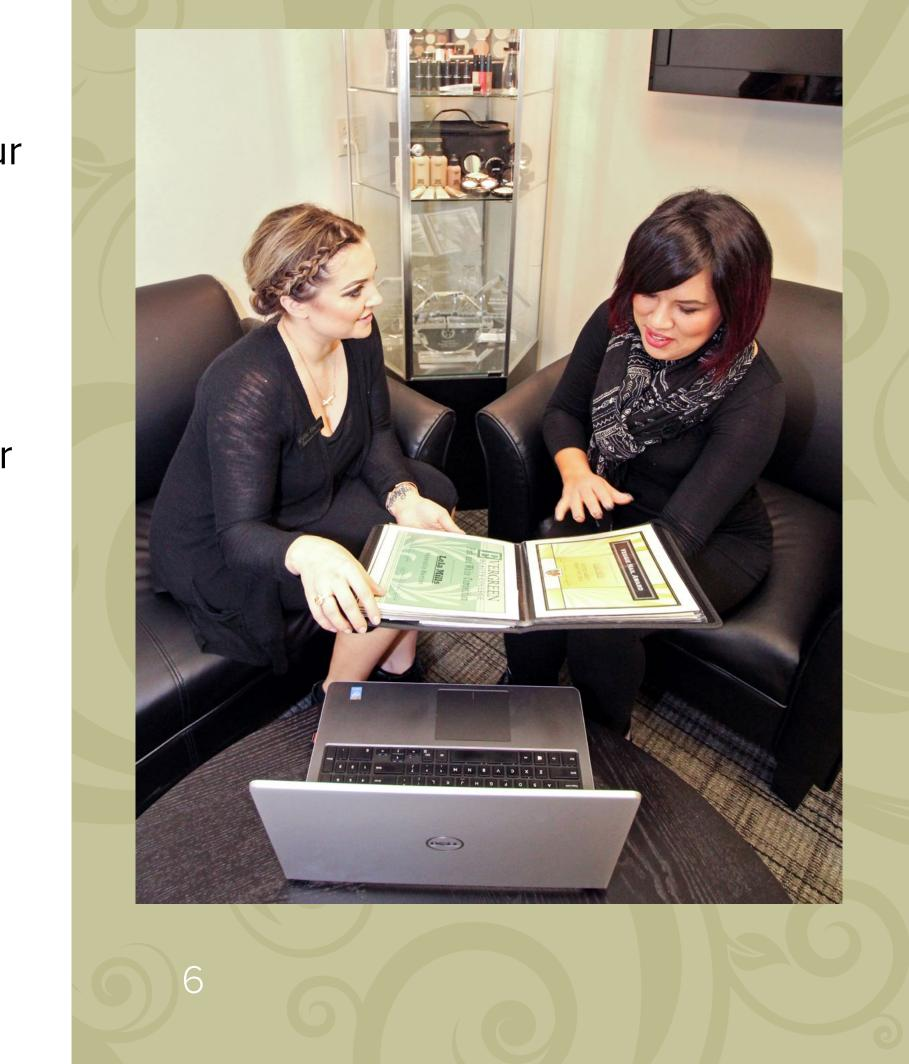
MONTHLY ONE-ON-ONE

Making Sure We Stay On Course For Success Each Step of the Way



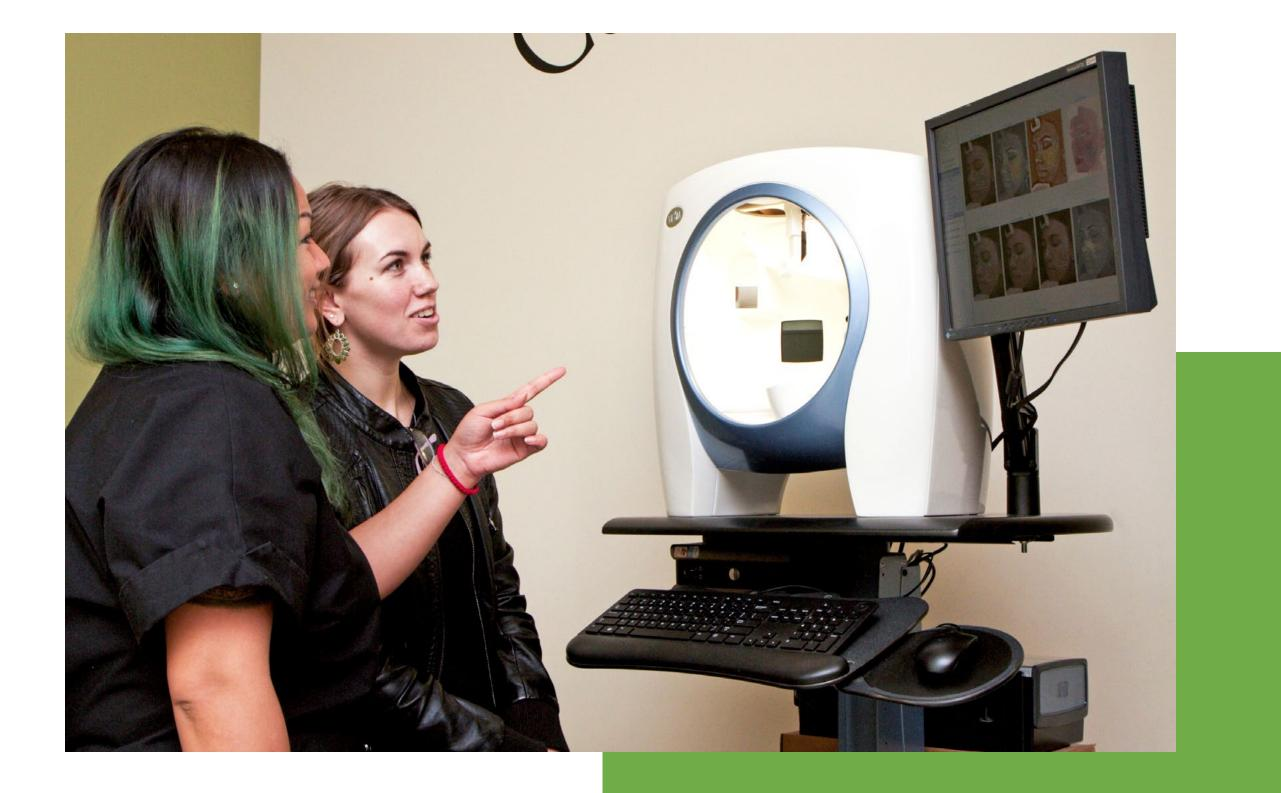
An opportunity to check in every month and regroup: this is when your educator will give you a status update where you are in the program and help you plan next month's roadmap. An opportunity to share your successes and struggles so we can adapt for the following month.







Building Advance Techniques Upon the Foundation



Skin Analysis with Visia Imaging: Students analyze the skin using 3D visual tools and side by side camparision to be able to recommend a more targeting regimen.





7



Body Treatments: Essentially a facial for the body. Treatment can be for relaxation or cellulite - firming and toning. As an Evergreen student you have a unique opportunity to learn in a Vichy shower room.



Laser Hair Removal: Ensure a safe level setting when removing hair with a laser is an aspect learned in laser hair removal. Our Lumenis Light Sheer system uses the state-of-the-art 805 nm diode laser technology targeting the entire hair structure using selective photothermolysis.





Dermal Rolling: Collagen Induction Therapy (CIT) a.k.a. dermarolling uses needles of different mm to irrigate the surface of the skin for better product penetration and collagen formation. Students will be able to target an even texture and collagen formation.



Chemical Peels. A chemical peel uses a chemical solution to smooth the texture of the skin by removing the damaged layers. Students learn certain levels and/or percentages that are needed to see results.





Intense Pulse Light (IPL): Photo facial, also known as photo rejuvination is another name for IPL. It uses intense pulse light to treat skin that show sun damage of excessive redness. Students tend to be fearful of hurting guests but after learning the safety protocols

the fear of the unknown is overcome by the saying, "knowledge is power."



Dual Peeling: A two step exfoliating skin treatment using microdermabrasion and a chemical peel solution.






Product Recommending:

80% of the skin improvement clients will see their skin is what they are using at home. Knowing this the student will recommend a customized home care regimen with the proper skin care products.

Product knowledge classes are taught.









SCHOOL ASSEMBLIES

Beginning Your Journey; How You Will Achieve Your Goals



Each month the student body comes together to celebrate individual and class accomplishments as well as fun activities for Personal Development.





Events where we have the opportunity to give back to our community



Evergreen students help bring beauty back to school by providing skincare services to students, kids, and families. Students take great pride in giving back to our community through special events designed to help many worthy causes throughout the year. This is a value from the Evergreen Beauty College owners that they want to instill in all of their graduates. As a student you have a number of opportunities to participate in sharing your gifts and talents that you learn in school with the local community.







We host a "Free Pictures with Santa" event for families.




Our students provide hair and makeup services so they look great in their photos!





Evergreen students help Moms and daughters pamper each other for a fun day of relaxation!

Our military appreciation event, **Beauty Salutes You,** sure is a touching one!





This man sat in my chair, he told me his life story he was a Marine and was currently homeless and was wanting a haircut to improve his chances of getting back on his feet for a potential job interview! I could not have been more happy or thrilled to help this man who had served our country! The smile on his face says I did my job! I just want to thank Evergreen Beauty College and the Trieu family for giving us a school that gives back to the community! #ThankyoualIveterans #veryhumblingexperience



- Amy Page Colbert U have always had such a big 🦁
 - Like Reply 1-1 hr
 - Nathan Gonzales replied 3 Replies 1 hr.



Tina White Thank you Nathan for helping a veteran we need more people like you in this world

Like Reply 50 mins

Kenny Bartholomew Thats cool man! You always had a big heart





COMPETITIONS & FASHION SHOWS

Opportunities for Students to Unleash Their Creativity



Students are given the opportunity to push beyond their limits through competitions and fashion shows where they can unleash their creativity and artistic side.











Preparing for the Profession of Master Esthetics After Graduation



Each student will sit down and have an exit interview with our faculty before graduation. At this time a student will go over their 90-day plan after graduation. Our staff will check to make sure you understand how you will apply for your license, how to make payments to your student loans (if applicable), and double check your tools needed to apply for a job (ex. Resume, portfolio, etc.).

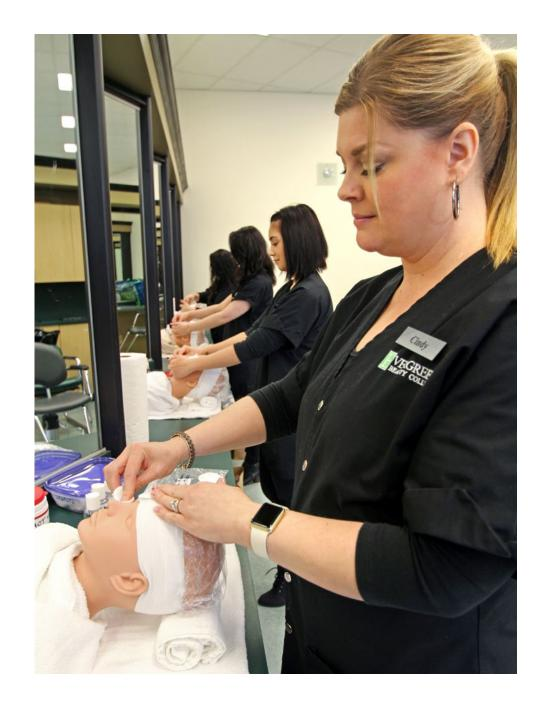
Students develop a photo journal highlighting their creative abilities together with work history and aspirations.



Through our business management program, students can develop "soft skills" dealing with clients to be able to attract and retain future clients.



Students are prepared for their written and practical licensing exam.








Many of our students spend a portion of their training at an externship in local spas prior to graduating to discover the work environment of a spa.

To celebrate your last hour of school, your peers and staff clap you out in your final walk out our doors!





After Life & Continued Support



We love inviting real, successful professionals working in the industry into our classes as guest speakers so they can share their knowledge with our students. Guest speakers provide alternative classes such as sugaring, how to get a promotion, threading and more!



Our owners visit our graduates' grand openings as they open their spa.

Graduation: The crowning achievement celebrating your accomplishment.







You will have the opportunity to thank all your support, family and friends that helped you through this journey.







... AND YOUR LIFE AS A PROFESSIONAL BEGINS

Take the first step and give us a call!



Our Admissions Counselors are able to share in your excitement for your career.

Call us at (425) 336-5120 or schedule a tour online.

